FSVA UPDATE & FY24 BUDGET REQUEST

FOR SUN VALLEY AIR SERVICE BOARD September 20, 2023



GOOD AIR SERVICE is IMPORTANT



LOCALS



BUSINESS



TOURISM

FSVA SUN AIR PROGRAM – KEY ACCOMPLISHMENTS 2014 - 2023

NEW FLIGHTS – NEW AIRCRAFT

6 NONSTOP ROUTES

New United flights

DEN, SFO, ORD, LAX

Regional jets

All SUN airlines now use RJs



EXPANDED FLIGHTS – YEAR-ROUND & SEASONAL

DEN & SEA: now year round

SLC: 2-3x daily year round

LAX, SFO: now winter/summer/fall

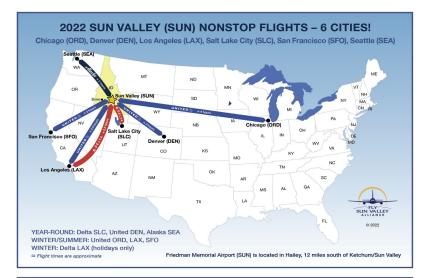
ORD: now winter & summer



MORE SEATS – IMPROVED FLIGHT RELIABILITY

More seats and passengers

Improved winter flight reliability – now 97%





2023/24 CHALLENGES & STRATEGIC GOALS

CURRENT CHALLENGES

Airline industry: higher costs, pilot shortage

- ❖ More competition for routes, maintaining air service is challenging
- Regional jet service still not up to pre-pandemic levels pilot shortages

Travel Patterns: more international, less business

- ❖ More demand for international travel impacting domestic markets
- Business travel demand still below pre-pandemic levels

FSVA STRATEGIC GOALS

- Maintain core nonstop flight routes
- Increase flight frequency, esp winter-fall-spring
 Improve year-round convenience for local residents & visitors
- Increase awareness of SUN air service options to local residents



2023-24 SUN AIR SERVICE GOALS - SUMMARY

YEAR-ROUND SERVICE

• SLC: 2-3x daily

• DEN: 1-2x daily

SEA: 1-2x daily winter/summer; 2x weekly spring/fall

WINTER

- Increase ORD to daily
- Increase DEN to 2x daily
- Increase SLC to 3x daily, as feasible
- Increase SFO, LAX 1x daily, 2x daily weekends

SUMMER/FALL

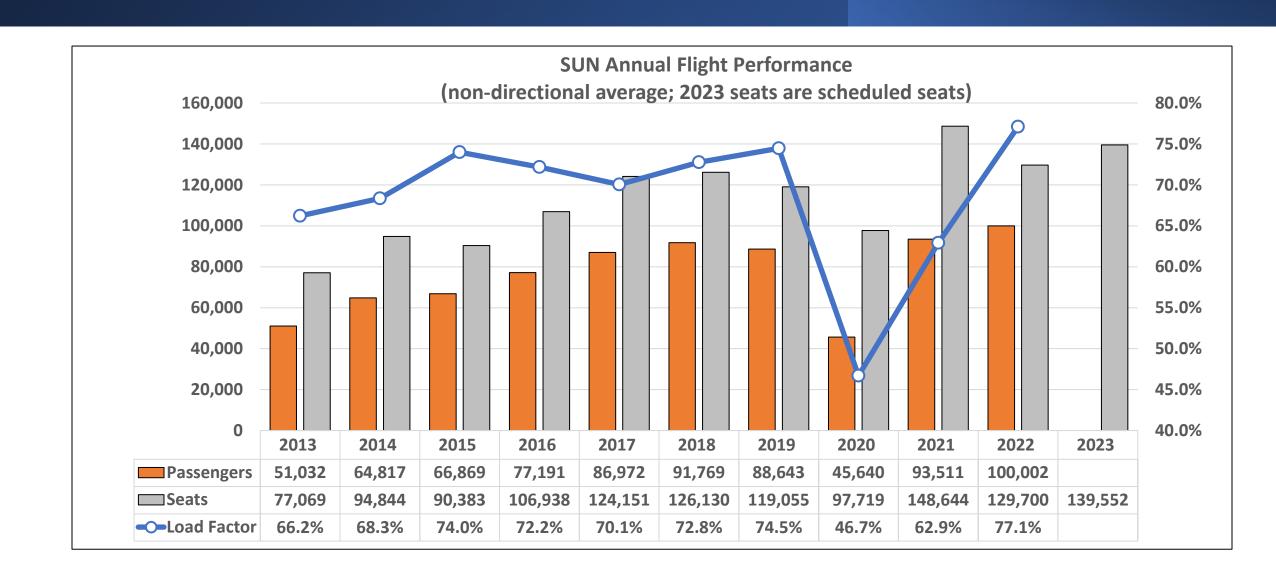
- Maintain summer daily flights on all nonstop routes
- Increase ORD frequency to daily in summer
- Increase LAX, SFO, SEA frequency in fall







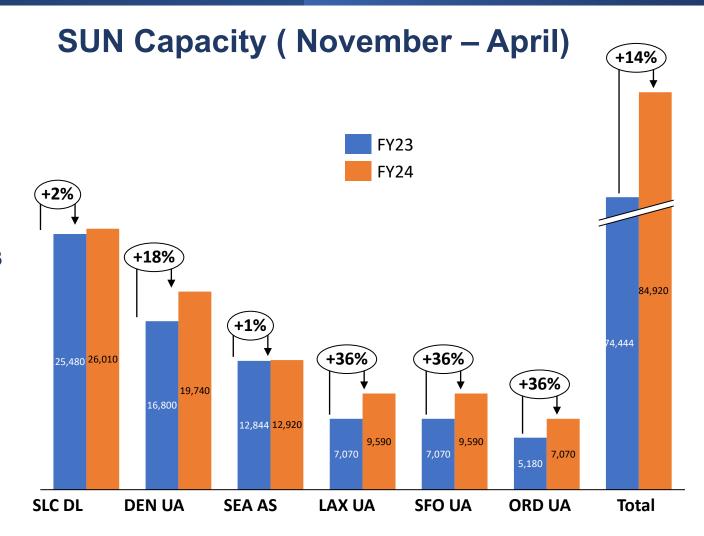
SUN ANNUAL FLIGHT PERFORMANCE



SUN WINTER 2023/24 – # SEATS BY ROUTE

Key flight frequency changes:

- ✓ **DEN:** 2 flights daily Dec 14 March 30
- ✓ **SEA:** 2+ additional flights/week Jan 8 March 13
- ✓ ORD: 1 flight daily Dec 14 March 30
- ✓ LAX: 1 flight daily Dec 14 March 30, 2x daily weekends
- ✓ **SFO:** 1 flight daily Dec 14 March 30, 2x daily weekends



THE COMPETITION – OTHER RESORT AIR SERVICE

■ FY24

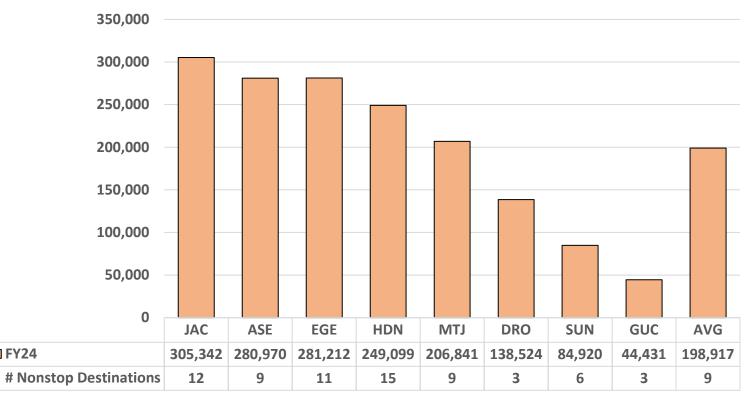
We have made great progress, but stiff competition remains

(changes in capacity from last winter season)

	JAC: Jackson Hole	3%	
•	JAC. Jackson Hole	3%	
•	ASE: Aspen	4%	
•	EGE: Vail	17%	
•	HDN: Steamboat Springs	12%	
•	MTJ: Montrose/Telluride	-5%	
•	DRO: Durango/Purgatory	5%	
•	SUN: Sun Valley	14%	
•	GUC: Gunnison/Crested Butte	2%	

Mountain Resort Comparisons – Air Seat Capacity

(November-April as of September 16, 2023)

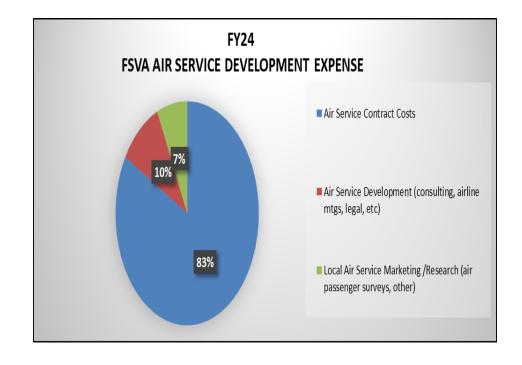


FY 24 BUDGET REQUEST - FSVA

SVASB FY24 Budget - Contracts for Service: \$2,001,506

FSVA Contract \$ 800,602 VSV Contract \$1,200,904

FSVA .5% LOT SVASB CONTRACT BUDGET (FY24)		
FSVA INCOME	1% LOT Budget	
.5% LOT Revenues/SVASB Contract for Services*	\$	800,602
Interest on LOT reserves	\$	80,000
TOTAL INCOME	\$	880,602
*Contract for Services with Sun Valley Air Service Board		
FSVA AIR SERVICE DEVELOPMENT EXPENSE		
Air Service MRG Contract Costs (net FSVA projected cost)	\$	727,100
Air Service Development (consulting, airline mtgs, legal, etc)	\$	85,000
Local Air Service Marketing /Research (air passenger surveys, other)	\$	60,000
TOTAL EXPENSE	\$	872,100
Contingency	\$	8,502
LOT RESERVE SUMMARY		
FY22 FSVA LOT Reserves	\$	2,923,444
Reserves needed:		
To cover LOC as required by airline contracts (a portion of current reserves are restricted)		
To cover higher than budgeted Air Service Contract costs due to uncertain economic		
enviromment/industry costs (budgeted MRG costs are significantly less than total MRG Cap liability)		
To support potential new/expanded service in future years		



AIR SERVICE IS AN IMPORTANT INVESTMENT

FOR OUR COMMUNITY - OUR QUALITY OF LIFE - OUR ECONOMY

FLY SUN VALLEY ALLIANCE STRATEGIC AIR SERVICE PARTNERS























Plus.....
The Wood River Valley Community
Over 100 Local Businesses

THANK YOU - QUESTIONS?



